

CONVEYOR SELECTION GUIDE

41

Low Profile Conveyors

.

AS40: Belt Conveyor

- » Rigid, single-piece aluminum frame*
- » Built-in tee slots allow rapid accessory mounting
- » Supports optional V-Guide Belts for reversing and side-loading applications
- » High speed rolling Nosebar Tails available for tight transfers
- » Available AC or Brushless DC Motors offer compact drives capable of high speeds



» Unique Pivot[™] Drive package rotates to any position for maximum flexibility

 Push-button Tension Release
Tail allows fast belt changes and easy access to frame to clean or clear debris

Specifications

- » Widths: 2" to 24"
- » Lengths: up to 20'
- » Loads: up to 120 lbs
- » Speeds: up to 400 FPM
- » Profile: 1.95" High
- » Assembled with all Metric Fasteners



* Conveyors 12" and wider feature multi-piece steel/aluminum construction

2

AS40-CD: Center Drive

- » Center Drive can be positioned at any point along the length of the conveyor simply loosen a few screws, slide to new location and re-tighten
- » Large sealed, double-row ball bearings support high speeds up to 400 FPM



Specifications

- » Widths: 2" to 24"
- » Lengths: up to 26'
- » Loads: up to 120 lbs
- » Speeds: up to 400 FPM
- » Profile: 1.95" High
- » Assembled with all Metric Fasteners



AUTOMATION AS40-Z: Angled Frame

- » Rigid aluminum frame with tee slots
- » V-Guide Belts ensure proper tracking in any application
- » Tension Release Tail flips up at the push of a button for fast belt change and easy access to frame to clean or clear debris
- » Sealed, double-row ball bearings for higher loads and longer life
- » Z-Track design gives you greater control over belt tracking and longer belt life

Specifications

- » Widths: 8" to 24"
- » Lengths: up to 20'
- » Profile: 1.95" high
- » Load: up to 120 lbs
- » Speeds: up to 200 FPM
- » Angles: 30°, 45°, 60°



HC200: Sanitary Conveyors

- » Stainless steel, sanitary design which is easy to clean
- » Sides, guides, belt, drive end and tail end can be removed for cleaning without tools
- » Slider bed is self draining and fasteners are designed to minimize opportunities for bacteria growth
- » Extremely quiet operation is ideal for applications where workers are nearby
- » NSF Certified & BISSC Certified with FDA and USDA suitable antimicrobial belting available
- » Stainless steel bearings with NSF approved MicroPoly[™] solid lubricant are sealed for life and covered for extra protection
- » Drive and tail pulleys are v-guided and crowned to ensure proper tracking
- » Plastic Chain belting available

Specifications

» Widths: 4" to 24"

À

- » Lengths: 42" to 18'
- » Load Capacity: 120 lbs
- » All stainless steel construction
- » Metric hex head and slotted
 - bolts used throughout assembly





HYDROCLEAN SERIES

Fast, Efficient Cleaning

HC200 Conveyors feature a sanitary design for handling all types of applications including food products, pharmaceutical, medical devices, clean rooms and more. They offer a variety of options designed to fit your unique application. Pull pins make it easy to disassemble the conveyor quickly for in-depth cleaning

The tail flips up to relieve tension on the belt simply by removing two pins, making it fast and easy to remove the belt or clean product spills from underneath.

Tool-less belt, tail and drive removal allow for in-depth cleaning. Watch the video at qcconveyors.com/HC200video to see it in action.

> » Stand brackets flip out of the way for easy belt removal

Tool-less drive removal



Tool-less tail removal





- » Tough, single piece steel frame supports heavy loads up to 450 lbs
- » Very low profile (1.89") fits where conventional conveyors can't
- » Lube-for-Life Bearings[™] eliminate routine bearing maintenance
- » Unique snap-in sealed tail assembly makes belt replacement quick and easy

Specifications

- » Widths: 2" to 24"
- » Lengths (Standard): 18" to 12'
- » Lengths (Extended): 13' to 23'
- » Profile: 1.89" high
- » Load: up to 450 lbs
- » Speed: up to 225 FPM



35 : 600

Cleated

- » Cleated conveyors offer positive part movement for lightweight parts and incline/decline applications
- » Cleats are high frequency welded, not glued, increasing the strength of the bond between belt and cleat
- » Cleats are available in 5 heights: 5mm, ½ in, 1 in, 2 in, 3 in

6

INDUSTRIAL

IS125-FT: Plastic Chain

- » Low profile Drive end 3.03" height, frame only 2.41"
- » More than 100 belt styles to fit any application
- » High speeds to 375 FPM and heavy loads up to 500 lbs
- » Lube-for-Life Bearings for maintenance-free operation

Flush Grid Belts

General purpose belt; low coefficient of friction for accumulation applications; economical

Flat Top Belts

Open hinge design for easy cleaning

Belts with Flights & Sideguards

Ideal for incline applications; sideguards keep product contained



Specifications

- » Widths: 4" to 24"
- » Lengths: 2' to 40'
- » Profile: 3.03" high
- » Belt Pitch: 1"

IS175-ID: Embedded Drive Conveyor

- » Quiet, efficient 24vdc motor located inside the drive pulley all within a low 2.54" profile
- » Maintenance-free no bearings or gearboxes to lubricate
- » Safe Low-voltage protects workers from dangerous currents
- » Variable-speed control card easily integrates with automation systems for "run on demand" applications, using inhibit/run controls from devices such as timers and photo-eyes

Specifications

- » Widths: 12", 18", 24"
- » Lengths: 18" to 144"
- » Profile: 2.54" high
- » Load: up to 75 lbs
- » Speeds: Incrementally variable; 7–47 FPM




IS300: Indexing Conveyor

- » Precision indexing accurate to ±.015"
- » Positive, non-slip timing pulley and self-aligning sealed drive bearings
- » Cleats can be custom-molded to fit your application

Specifications

- » Widths: up to 18"
- » Lengths: up to 24'
- » Profile: 3" high
- » Belt: 10mm pitch teeth
- » Speeds: Up to 2,000 FPM



Convertible timing belt cleats are easily attached or removed to meet changing application requirements

IS400: Heavy Duty Conveyor


- » Heavy-duty load carrying capacities up to 600 lbs
- » High speeds up to 360 FPM
- » V-Guide option for side-loading or reversing applications

Specifications

- » Widths: 6" to 48"
- » Lengths: up to 36'
- » Profile: 3" high

Custom Conveyor Solutions

If you're looking for something a little different than our standard conveyors, we can customize it for you. Whether it's a bracket to integrate with a customized piece of equipment, a drive mount for your motor, or a modification to one of our conveyors to fit your application parameters – give us a call. Below are a few custom solutions we have created.



Backlighting

Our conveyors can be modified to accept a wide variety of customer-specified backlights for vision applications. When coupled with a translucent belt, the conveyor creates an ideal platform for inspection as parts travel past.



Custom Stands & Side Tables

We're often asked to design special stands to accommodate each customer's unique requirements. In this pack-off line, candy came in from the wrapping machines and was packed by hand into boxes coming in from the box erector. The filled boxes then left on a third line of conveyors for shrink wrapping. The application required custom stands and stainless steel side tables where operators packed the boxes.



Multiple Bands

In this application, our customer needed to perform an operation on the bottom of a part as it moved across the conveyor. Our solution involved running two belts on the conveyor with a cutout between them. The part straddled the two belts and a robot performed the operation from below through the cutout.



Elevator Conveyors

For an application that required product to move across a healthcare packaging plant, we devised an elevator system to elevate the bins to move overhead across the plant. The system consisted of two IS300 Indexing Conveyors with an IS175-ID Conveyor mounted between them. After bins moved onto the IS175-ID conveyor, the IS300 conveyors moved in tandem to raise the IS175-ID conveyor, which then moved the bins onto the overhead conveyor system.

24/7 Online Quoting

Configure and quote conveyors 24 hours a day using our online Conveyor Configurator. An intelligent assistant uses engineerdeveloped rules to make sure all your components — including drives, stands, and sides/guides — work together properly.

Conveyor Configurator

Fast, intelligent online configuration and quoting

0.0.0		OC Instastraw ILC - Conveyor Configurator - Categories								
4 1 1 4	🔂 http://w	//www.occorfig.com/				G Qr Rongle				
					Conveyor Configurator					
-	Dete	Ver	Teth	Hy Notara		Lawk Tenner				iž ==
Hote	Generations II Stationers I 1997									
	AS40 Series (End Drive)					-	• Quote #249223			
		See	rt e Cebro	ory		B II of Hearts 1		Dete	Download	
						Don Hander	and the second second	- 11 - 1) Lop, Spec	
						O NHO SALAN (LITS D	Constant and constant and and an			
		mana	5	100	-	O ver te decide	White concerns a spark sec- (read) for of cold Advected brise converter			
		Comer		Dr.s.		0 *********	2475.4 0.5 0.997.42 296.170 8			
	1	1	ŝ	M	Ĩ		How had any, so had been became by have raised (depending on the sing prompt in citie (drine,)) where became is block any of			
	6	An Trans		Sugar			where not the second state of the second state			
			-	ŝ		O NHE SERVED	Hen in Freisen Wilse BEGerficht um Beitigt			
			in the second			A HORE CORE ON T	Produce 1 Pringh Since og annow Sacan vy Teuro wheel adjanter of validing Korecon	0.0		
	-			_	_	-		_	_	
	Big to be a second a second second						www.acf			
	Errors and V					and Warnings				
	Conject	Langth is n ou line to the fam? in Application is firm Lang	n to Atta n Coto Le phi from s	st dans not m apth from 60	elith the Ap	wirde Winsel og ustenent fi gelanden Delin velan of Pr				

Fast, Intelligent, Online

- » Manage multiple conveyors in a single quote using separate bills of materials
- » Our algorithms identify any errors and offer options for making corrections
- » Register your conveyor to qualify for our 10 Year Warranty

.

- » Access appropriate manuals and videos by serial number to make maintenance easy
- » View past orders and quote replacement parts directly from the original bills of materials, complete with exploded views to help you find exactly the right part

Download 3D CAD Models

Once you've designed a conveyor with the *Conveyor Configurator*, you can download all the 3D CAD models, exploded views and specifications in one package to make integration with your application easy. We've included sides/ guides, drives, stands and automation accessories, so it's easy to drop the complete conveyor system directly into your application.



10

Why QC Conveyors?



For more than 35 years, we've been focused on one thing: providing our customers with reliable, easy to use conveyor systems that meet their needs, then backing them with world class service and support. Whether you're an end user looking to decrease your line's downtime or an OEM putting our conveyor in a machine with your company's name on it, QC Conveyors offers the quality, reliable product you're looking for.

We view our customers as partners, not for a single sale but for the long run. We regularly meet with them to learn how our products can better meet their needs and work hard to incorporate those needs into our products, leading to innovations like Tension Release tails and the pull-pin disassembly process of our HC200 Conveyors. In addition, we have a dedicated team of customer service professionals ready to assist in any way they can, each empowered with the flexibility to keep customers happy.



We invite you to visit our state of the art headquarters in Cincinnati, Ohio, where you can get your hands on our product and see first hand how easy it is to use and maintain. Once you do, we're confident you'll be a customer for life.

10 Year Limited Warranty

Our products are developed and tested with long-term reliability in mind. To ensure our conveyors will run problem-free in the field for many years, we demand the tightest tolerances

in the industry and manufacture our components using the

most advanced processes available. Each conveyor is inspected at several points of the manufacturing process to ensure quality, including a final operational test before it leaves our facility. That's why we confidently stand behind our products with a 10 year warranty when they're registered at qcconveyors.com/serial.



5 Day Lead Times

Many of our most popular conveyors are now available with just a five day lead time. Several of our most popular belt options

are available for quick shipment. Look for the Quick Ship icon in our Conveyor Configurator to guide your selections and ensure a five day lead time!






Learn More

Product-Specific Literature

Our product literature contains a wealth of information, including detailed specifications and information on sides/guides, drives, supports and accessories. Contact QC Conveyors or your local distributor to request a copy or download at qcconveyors.com/literature.





QC Conveyors' website qcconveyors.com — is your resource for the most up-todate information about all of our products.



Conveyor Configurator

Configure conveyors online, 24 hours a day. See page 10 for more information.



Your Local Distributor

Contact our sales department today at (513) 753-6000 to find your local distributor.



(513) 753-6000 | qcconveyors.com | Part # MKTG-CSG-1901



THE DURAVANT FAMILY OF COMPANIES

www.duravant.c

ARPAC | FISCHBEIN INTERNATIONAL | FMH CONVEYORS | HAMER-FISCHBEIN | KEY TECHNOLOGY | MARLEN INTERNATIONAL | MESPACK | OHLSON | QC CONVEYORS