### IMPERIAL MOUNTED ROLLER BEARINGS BALLOOR • DODGE





# THE MOUNTED SPHERICAL ROLLER BEARING THAT LIVES UP TO ITS NAME

For more than 125 years, The Dodge<sup>®</sup> brand has been synonymous with the best the industry has to offer. Bearing users throughout the world recognize that, with Dodge, they have access to the best selection of the highest quality mounted bearings in the industry.

These assurances are now more evident than ever in our complete family of Dodge Imperial spherical roller bearings—the only high-capacity double-row spherical roller bearings with an effective easy-on, easy-off adapter mounting and removal system. Not only does this patented system provide a concentric grip for superior holding on the shaft, but it reduces the fretting corrosion caused by traditional setscrews and vibration. Combine these features with our Imperial bearings' superior sealing systems and compact one-piece, industry-standard dimensioned housings, and you have a family of mounted roller bearings which lives up to its name.



# ENHANCED FEATURES, IMPROVED RELIABILITY

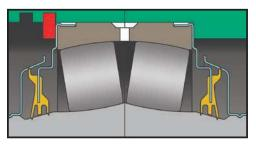
### PATENTED SEALING OPTIONS

An ineffective seal can allow contaminants to enter a bearing, which can cause failure. However, with Imperial bearing inserts, there are two exclusive seals for maximum sealing protection.

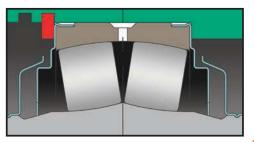
Our proven Trident seals are extremely effective for dirty environments, low-to-medium speeds, and normal ambient conditions. Made of nitrile material, this triple-lip rubbing seal has a low coefficient of friction, and its seal land maintains full seal contact even when misaligned.

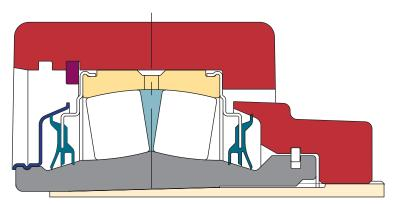
For high speeds and harsher ambient conditions, the Imperial inserts offer labyrinth seals with corrosionresistant flingers and clearance steel seal carriers.

#### TRIDENT<sup>®</sup> Seals



**Labyrinth Seals** 





#### IMPERIAL SPHERICAL ROLLER BEARINGS

- Patented Imperial "Push/Pull" adapter mounting system
- Eliminates need for feeler guages
- Easy removal
- Expansion & non-expansion, field convertible
- Triple lip contact seals for wet or dirty applications

DODGE

• Labyrinth non-contact seals for high speed & high temperature applications



- 1) Steel cage provides precision roller guidance
- Outer ring riding two-piece guide ring minimizes heat generation
- Tapered seal land maintains full contact when misaligned
- Patented nitrile triple lip seal resists heat & chemical breakdown
- 5) Ease in mounting & dismounting with patented adapter system
- **6)** Adapter sleeve improves concentricity and reduces vibration

#### PATENTED ADAPTER SYSTEM CAN BE INSTALLED **OR REMOVED IN 15 MINUTES**

- Clockwise rotation of the locknut pushes the tapered adapter sleeve between the shaft and bearing inner race, allowing quick metal to metal contact during initial installation.
- Locknut is then further rotated for a pre-determined number of turns, properly reducing bearing clearance. No feeler guages are used.
- Lock plate keeps locknut tight for dependable shaft attachment
- Integral locknut-inner race design allows efficient removal of the sleeve from the bearing assembly via counter clockwise rotation of the locknut

#### SHAFT TOLERANCES Recommended Shaft Tolerances Nominal Shaft Size—Inches **Commercial Shaft** Adapter Setscrews in Inner Eccentric Tolerances 🔺 Race or Collar Lock Collar Mounting Up to1-1/2' +0.000"- 0.002" +0.0000"- 0.005' +0.0000"- 0.005' +0.000"- 0.002" 1-9/16" to 2-1/2" +0.0000"- 0.001" +0.0000"- 0.001" +0.000"- 0.003" +0.000"- 0.003" 2-5/8" to 4" +0 000"- 0 0004" +0.0000"- 0.001" +0 000"- 0 004" 4-3/16" to 6" +0.000"- 0.0005" +0.0000"- 0.001" +0.000"- 0.005" 6-7/16" to 8" +0.000" - 0.0006" +0.0000"- 0.002" +0.000"- 0.006"

Cold-finished low-carbon bars (Ref. -- A.I.S.I. Tables 5-1 and 5-2).

### IMPERIAL HOUSING OPTIONS



**PILLOW BLOCK** Two Bolt: 1-1/8" to 4" Four Bolt: 2-3/8" up to 5" Expansion & Non-Expansion



FOUR BOLT FLANGES 1-7/16" up to 3-15/16" Expansion & Non-Expansion



**ISAF PILLOW BLOCKS** P2B 1-7/16" up to 3-7/16" P4B 2-3/16" up to 7" **Expansion & Non-Expansion** 



PILOTED FLANGE BEARINGS 1-1/8" to 5" Expansion & Non-Expansion

#### **IMPERIAL CONFIGURATION OPTIONS**

#### **IMPERIAL ISAF SERIES**

**IMPERIAL-E SERIES** Our Imperial Bearing is now available with Type E Mounting

Dimensions

S-2000 Unitized Housings and USAF and many competitive many competitive products. SAF products **Two-Bolt Pillow Blocks** 

1-1/8" to 4"

Four-Bolt Pillow Blocks

Four-Bolt Flanges

**IMPERIAL IP SERIES** 

Interchangeable with Dodge

1-1/8" up to 4" **Flange Bearings Piloted** 

Four-Bolt Pillow Block

2-3/8" up to 5"

1-1/8" to 5" Wide Slot Take-Up 1-1/8" to 4"

Inserts 1-1/8" to 7" **Two-Bolt Pillow Blocks** 1-7/16" up to 3-7/16"

Interchangeable with Dodge

2-7/16" up to 7"

**Two-Bolt Plummer Blocks** 

Four-Bolt Plummer Blocks 150mm to 170mm

**ISN SERIES** 

Interchangable with competitive SN products

30mm to 140mm

WIDE SLOT TAKE UP 1-1/8" to 4" Expansion & Non-Expansion



**IMPERIAL-E** P2B, P4B, Flange, Piloted 1-3/8" up to 7" **Expansion & Non-Expansion** 

#### ISN Two & Four Bolt Pillow Blocks

30mm to 140mm **Expansion & Non-Expansion** Four-Bolt 150mm to 170mm

**INSERTS** 1-1/8" to 7



1-1/8" up to 3 1/2"

Four-Bolt Pillow Blocks 2-1/4" up to 7"

**Two-Bolt Pillow Blocks** 

Four-Bolt Flanges 1-3/16" up to 4-1/2"

**Piloted Flanges** 1-3/16" up to 5"

Wide Slot Take-Ups 1-1/8" up to 4"

# IMPERIAL BENEFITS

### FULL SHAFT CONTACT VIRTUALLY ELIMINATES FRETTING CORROSION

With Dodge Imperial bearings, you can remove the bearing from the shaft and immediately mount a new bearing on the same shaft without first reworking the shaft. Dodge Imperial bearings leave very few, if any, markings on the shaft; and, with 360° of locking pressure, there is virtually no fretting corrosion, less heat, and less vibration.



Setscrew Bearing after 500 hours

### ONLY THE BEST BEARINGS COME FROM THE BEST PLANT

Our Dodge<sup>®</sup> Type E, S-2000 and S-2000-E, and Imperial<sup>®</sup> and Imperial-E bearings are the best. Manufactured at our Marion, NC, plant—one of *IndustryWeek's* Top 10 Best Plants for 2004—they represent the best in roller bearing technology and innovation.

When you want the best bearings, look to Dodge and our Best Plant in Marion, NC. Together, they are your best source for performance-proven solutions.



#### DODGE IMPERIAL BEARINGS VS. SETSCREW MOUNTED PRODUCTS

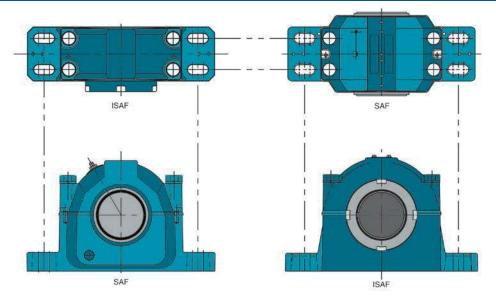
Dodge Imperial	Setscrew Mounted Products	
Shaft centered in the bearing	Shaft offset in the bearing bore	
Concentric gripping force—no shaft damage, no fretting, or scarring	Setscrews indent and damage the shaft	
Commercial shafting acceptable	Commercial shafting not acceptable - Turned, ground and polished shafting recommended	
Ground constant-pressure seal surface	Typical seal arrangement on a straight seal land	
Lower operating temperatures (up to 25%)	Higher operating temperatures	
Higher maximum speed limits (up to 30%)	Lower maximum speed limits	
Bearing Installation and removal in 15 minutes or less	Bearing removal alone takes 30 minutes or more	

In a head-to-head comparison test, with 3,000 lbs of radial load and speeds of 1150 RPM, a setscrew mounted bearing left shaft fretting corrosion after only 500 hours in service. But, even after 2500 hours in service, the Dodge Imperial bearing demounted quickly and revealed no shaft fretting corrosion or scarring.



Imperial bearing after 2500 hours

## **ISAF: DIMENSIONAL INTERCHANGE WITH SAF**



Bearing users throughout the world recognize that, with Dodge, they have access to the best selection of the highest quality of mounted bearings in the industry.



	Dodge Imperial ISAF Bearings Vs. Standard SAF Products	
ISAF	Dodge Imperial ISAF Series	Standard SAF Products
	One package—shaft ready	Three or more packages—user assembled
	Bearing matched to shaft	Bearing oversized to accommodate adapter
	Simple clearance setting—no special tools or feeler gauges	Requires feeler gauges
	100% seal constant pressure	Seals in the housing—loses effectiveness when misaligned
	Greased at the factory	User packs the grease and cleans the mess
	Grease retained near the rollers with the seal	Grease migrates out to the housing cavity away from the rollers
	Reduced grease consumption	Large cavity to fill with grease
	Factory sealed	Subject to onsite contamination
	Easy, intuitive removal method	Difficult removal





P.O. Box 2400, Fort Smith, AR 72902-2400 U.S.A., Ph: (1) 479.646.4711, Fax (1) 479.648.5792, International Fax (1) 479.648.5895 Baldor - Dodge 6040 Ponders Court, Greenville, SC 29615-4617 U.S.A., Ph: (1) 864.297.4800, Fax: (1) 864.281.2433

www.baldor.com

All Rights Reserved. Printed in USA. 4/13 TCP 15,000